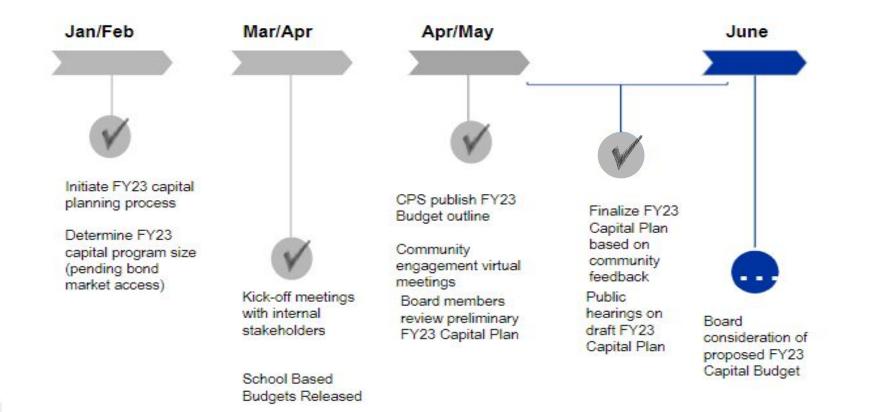


Chicago Public Schools Proposed FY23 Capital Plan

June 22, 2022

FY23 Capital Budget Next Steps and Timeline





Capital Plan Virtual Community Meetings

FY23 Capital Community Meeting Series

Building on the district's commitment to community engagement and equity during the budgeting process, Chicago Public Schools (CPS) conducted five virtual meetings to engage communities across Chicago on capital priorities as the District worked to develop its FY23 Capital Plan. The meetings were intended to provide communities with an understanding of the district's capital planning process and collect public input to help the district prioritize critical capital needs.

Monday April 25, 2022 3:00 PM – 4:30 PM CDT	Citywide Meeting
Tuesday April 26, 2022 3:00 PM – 4:30 PM CDT	Citywide Meeting
Tuesday April 26, 2022 5:00 PM – 6:30 PM CDT	Citywide Meeting
Thursday April 28, 2022 12:00 PM – 1:30 PM CDT	Citywide Meeting
Thursday April 28, 2022 3:00 PM – 4:30 PM CDT	City-wide Spanish-Language Meeting

Estimated over 400 attendees



Jan/Feb March April May June

Community Feedback Findings

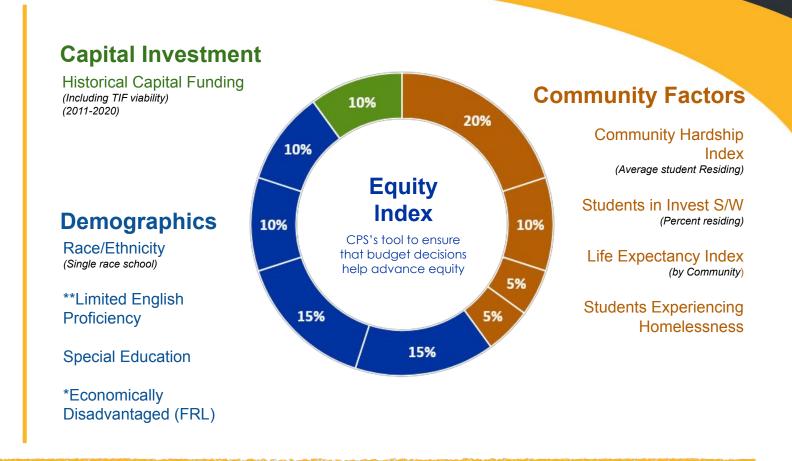
Equity:

 No change from FY22 Capital Budget approach

Capital:

- Facility Needs budget category was ranked as the highest priority
- Office of Equity, FACE and Capital are discussing strategies to increase overall district-wide participation. Our goal is to increase engagement of all our stakeholders, especially Lantinx and African American community members.

Note: Over 2,200 survey responses received



Facilities Condition Assessment Latest Update

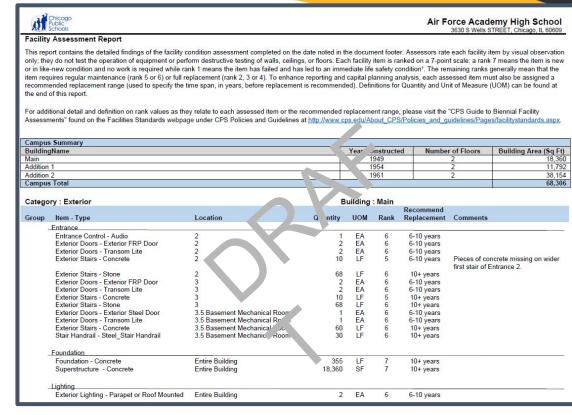
Program Overview

The facilities condition assessment is a visual inspection used to capture and record each building system's condition and to inventory built-in facility features such as total building count, overall square footage, count of rooms/spaces, etc.

Program Posting

The latest assessment reports were posted on cps.edu in May 2021. The next round of assessments is ongoing with completion scheduled for later this year.

In a continued effort to enhance transparency, CPS has developed a *dedicated facilities assessment webpage* (on cps.edu) which provides a single location to retrieve information on the facilities assessment process and a searching function to download the assessment report for any CPS-owned and operated facility.



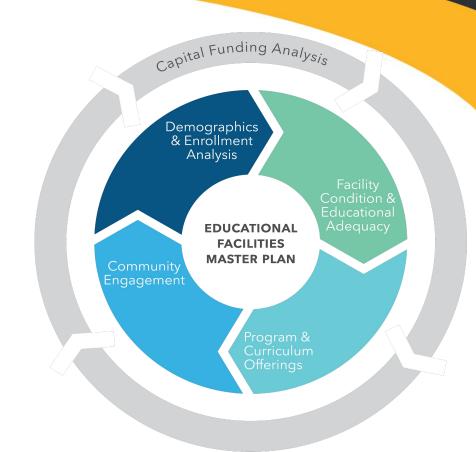


FY23 CPS Capital Planning: Our Approach

For capital planning, CPS prioritizes projects based on need.

CPS' capital plan will focus on equity and transparency

Align with educational initiatives and available capital funding





Jan/Feb March

April

y

June

FY 2023 Capital Budget Overview

- The FY23 Capital Budget includes \$644.5 million in equitable capital investments that focus on
 - Critical facility needs including roofs and mechanical systems which control the indoor environment and air quality of our schools;
 - ADA accessibility;
 - Restroom modernizations;
 - Student recreation and athletic improvements; site improvements;
 - Continued expansion of technology upgrades and other academic priorities.
- CPS is committed to promoting equitable access to high-quality school environments, and equity served as the foundation for the FY2023 capital plan.
- In addition to the \$480.7 million in guaranteed spending for capital projects, the FY23 budget includes an additional \$163.8 million of potential funding from external sources. This funding will allow the district to undertake additional projects if additional funding is allocated from city, state, or federal sources.



Proposed FY23 Capital Plan - \$644.5 Million Summary

\$644.5 MILLION IN EQUITABLE CAPITAL INVESTMENTS TO MODERNIZE SCHOOLS

by focusing on critical building repairs,
 modernization efforts, ADA accessibility, IT
 infrastructure and capital upgrades to support
 21st century learning environments.

EQUITY HIGHLIGHTS

- Over 86% of the capital plan will support schools that serve a majority low-income student populations.
- 85% of funding for identified projects is being allocated to African American and Hispanic students.

	FY23 Budget*
Budget Category	(\$Millions)
Facility Needs	\$412.8
Interior Improvements	\$45.0
Programmatic Investments	\$55.0
IT, Security, and Building System Investments	\$28.0
Site Improvements	\$77.7
Capital Project Support Services	\$26.0
TOTAL FY23 CAPITAL PLAN:	\$644.5

^{*}Includes \$163.8M potential additional outside funding



Proposed FY23 Capital Plan – \$644.5 Million Detail

- The FY23 capital budget includes \$412.8 million in capital funding to address facility needs and interior improvements, including rebuilding roofs and mechanical infrastructure, stabilizing chimneys, bathroom renovations, and replacing fire alarms.
- \$30.5 million investment to promote accessibility as part of a multi-year goal to make the first floor of every CPS school building accessible to people with disabilities.
- Budget also includes \$55 million for programmatic investments at Dett and for renovations for existing recreation facilities.

	FY23 Budget*
Budget Category	(\$Millions)
Facility Needs	\$412.8
Priority Exterior Envelope/Mechanical Projects	\$182.4
Chimney Stabilization, Fire Alarm Replacement, Modular	
Refurbishment Program and Other Unanticipated Facility Repairs	\$199.9
ADA Program/Student Accommodation	\$30.5
Interior Improvements - Restroom Modernization and interior	
renovations	\$45.0
Programmatic Investments	\$55.0
Dett - programmatic improvements	\$35.0
Student Recreation and Athletic Resources	\$20.0

^{*}Includes potential additional outside funding



Proposed FY23 Capital Plan – \$644.5 Million Detail (cont'd)

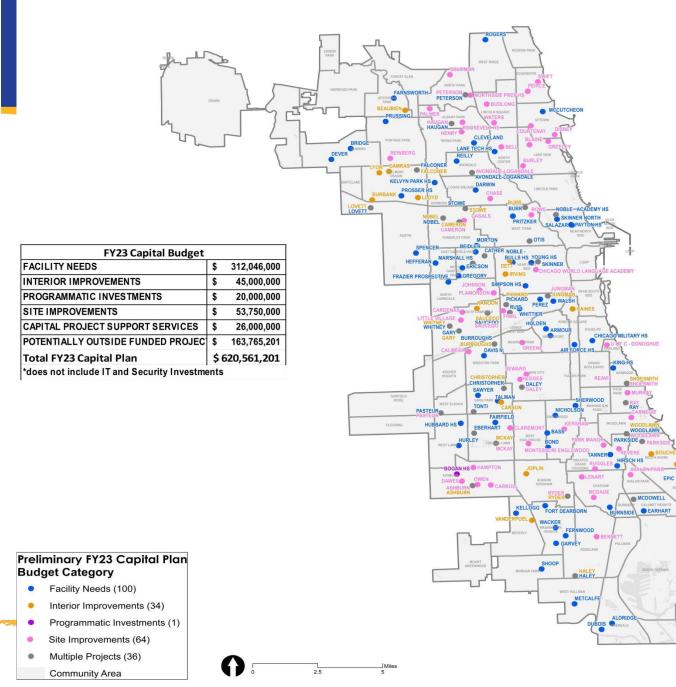
- As technology plays an increasingly important role in the classroom, the district is investing \$20.0 million to upgrade school network infrastructure to address equitable connectivity, replace aging hardware at schools, and upgrade the data warehouse and data backups. The district is also investing \$8 million in new security equipment including cameras, intercom phones and alarms.
- CPS is investing \$77.7 million to develop new playgrounds, playlots and site upgrades at more than 60 schools across the city. These investments leverage external funding and will help ensure students can benefit from a well-rounded education that promotes healthy and active development, while providing a resource for each school's surrounding community.
- The FY23 budget also includes \$26 million in support services to implement capital projects.

	FY23 Budget*
Budget Category	(\$Millions)
IT & Security Investments	\$28.0
Critical School Security Equipment	\$8.0
ITS Priorities	\$20.0
Site Improvements	\$77.7
Playground/Play lot/Replacement	\$58.5
Space to Grow	\$6.7
Site Upgrades	\$12.5
Capital Project Support Services	\$26.0
Program Management and Capital Systems Support	\$12.0
Design Fees and Assessments	\$10.0
Other (Cost Estimator, CPS Personnel, Legal Fees, Environmental	
Investigation, and Furniture)	\$4.0

^{*}Includes potential additional outside funding



Proposed FY23 Capital Plan by Community Area





Proposed FY23 Capital Plan by Community Area

COMMUNITY AREA	Subtotal
ALBANY PARK	\$23,468,751
ARMOUR SQUARE	\$1,668,455
ASHBURN	\$10,118,301
AUBURN GRESHAM	\$3,190,135
AUSTIN	\$7,953,075
AVALON PARK	\$939,980
AVONDALE	\$3,150,000
BELMONT CRAGIN	\$15,638,400
BEVERLY	\$3,061,890
BRIDGEPORT	\$1,713,719
BRIGHTON PARK	\$6,320,616
CALUMET HEIGHTS	\$5,391,035
CHATHAM	\$2,449,281
CHICAGO LAWN	\$7,650,000
CLEARING	\$202,849
DOUGLAS	\$707,881
DUNNING	\$4,199,471
EAST GARFIELD PARK	\$12,288,471
EAST SIDE	\$2,900,000
EDGEWATER	\$1,685,562
ENGLEWOOD	\$11,089,262
FOREST GLEN	\$192,359

COMMUNITY AREA	Subtotal	
GAGE PARK	\$7,313,042	
GARFIELD RIDGE	\$371,652	
GRAND BOULEVARD	\$343,016	
GREATER GRAND CRC	\$8,229,470	
HEGEWISCH	\$329,492	
HERMOSA	\$784,898	
HUMBOLDT PARK	\$12,639,882	
HYDE PARK	\$2,890,548	
IRVING PARK	\$2,075,000	
JEFFERSON PARK	\$1,864,465	
KENWOOD	\$4,065,792	
LAKE VIEW	\$2,778,789	
LINCOLN PARK	\$414,169	
LINCOLN SQUARE	\$1,050,000	
LOGAN SQUARE	\$15,636,762	
LOWER WEST SIDE	\$16,503,600	
MCKINLEY PARK	\$750,000	
MORGAN PARK	\$909,587	
MOUNT GREENWOO	\$199,503	
NEAR NORTH SIDE	\$25,242,427	
NEAR WEST SIDE	\$58,737,954	
NEW CITY	\$2,975,000	

COMMUNITY AREA	Subtotal
NORTH CENTER	\$11,151,177
NORTH LAWNDALE	\$7,828,592
NORTH PARK	\$6,617,188
NORWOOD PARK	\$564,282
OAKLAND	\$750,000
PORTAGE PARK	\$4,650,000
PULLMAN	\$187,103
RIVERDALE	\$4,775,933
ROSELAND	\$3,099,773
SOUTH CHICAGO	\$2,361,854
SOUTH LAWNDALE	\$12,075,406
SOUTH SHORE	\$7,050,000
UPTOWN	\$4,518,853
WASHINGTON HEIGH	\$4,458,816
WEST ELSDON	\$6,750,000
WEST ENGLEWOOD	\$925,445
WEST GARFIELD PARK	\$2,189,121
WEST LAWN	\$1,100,000
WEST PULLMAN	\$820,141
WEST RIDGE	\$5,284,853
WEST TOWN	\$18,699,652
WOODLAWN	\$3,578,905

^{*} Breakdown is based on specific campuses identified in the FY23 Capital Budget. Breakdown excludes other priority projects where location is not yet determined.



Proposed FY23 Capital Plan - Demographic Breakdown

EQUITY HIGHLIGHTS

- o 90% of funding for identified projects is being allocated to African American, Hispanic and Asian students
- The following is a breakdown of the identified projects for FY23:

African American	Hispanic	White	Asian	Other
43%	42%	8%	5%	2%





Thank You