


Summer & Back to School Engagement Supports

June - August 2022

Calendar





Summer Programs
Strategy





Summer Programs Approach

Goal: Improve programs, enrollment and communication regarding summer options.

Strategy:

- Formed cross-functional team that began planning December 2021
- Standing weekly meetings, both academic and operations teams
- Provided Networks and principals opportunities to opt in for both acceleration and remediation programs
- Partnered with The Fund to add academic enrichment programs
- Met communication deadlines for schools (starting with Report Card Pick Up)
- Created public facing list of programs on CPS Website and with partners



GreenCorps 8 sites - 150 students across CPS

CPS Summer Programs — <u>CPS Website</u>

90,000 seats - 90, 865 current enrollment* (2021 - 55,000 students enrolled)

- Increased funding for out of school time programs Currently over 20,000 students in OST
- 28 Middle School CTE Camps, 1000 Internships
- Safe Passage Teams at 55 Chicago parks to support day camps for children 6-12 years old - Over 603 safe passage workers
- One Summer Chicago 10,000 additional CPS students applied: 25,345 CPS applicants, 605 schools





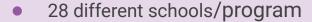
CPS Summer Internships and Camps

CPS Summer Internships

- 6-week, 120 hour internship at \$15.40/hour
- Linked to students' career interest and CTE pathway
- 1000 students from CTE, Computer Science, Early College STEM, Academic Competitions and Safety and Security
- 135 different industry partners

CTE Summer Camps

- Focused on CTE pathways
- 1-3 week summer camps for grades 6-8
- Linked to students' career interest and CTE pathway
- Students from across the city





Air Force Academy









OSCPA Summer Transition: Into High School & Onto Postsecondary



Freshman Connection

- 72 District Run High Schools
- 4,338+ Students Served

Freshman Connection is a citywide effort designed to engage incoming 9th grade students to their new high school environment! Programming includes two academic blocks as well as a social emotional learning block in addition to a number of field experiences.





Alumni Support Initiative

- Supporting the Classes of 2021 and 2022
- 108 high schools offering outreach and support to ensure that 17,199 Alumni from the Class of 2022 access their preferred postsecondary pathway and that 16,042 Alumni from the Class of 2021 are persisting in their pathway.
- Transitional Youth Leaders (near peer mentors) from our top colleges hired to help connect incoming college students to resources and support on campus.
- Emergency funds available to those alumni in need of tuition or other monetary assistance in order to move forward with their plan.



Partnership with One Summer Chicago & My CHI. My Future.

- 10,000 additional CPS students applied
 - 25,345 applicants
 - o 605 schools
- Weekly collaboration with DFSS
- Extensive communications campaigns
- Data dashboard for intentional outreach
 - Recruitment by CPS Networks & Options Schools
 - Partner agencies provided direct support
 - Follow up for application completion







Choose to Change and Back to our Future

Highlighted Programming for Youth from High Risk Situations — This Summer

1) Choose to Change — C2C is an evidenced-based program that works to reach CPS youth in greatest need of support combining individualized wraparound services and intensive mentoring, with trauma-informed therapy.

HIGHLIGHTS:

- Under evaluation with the University of Chicago Urban Labs, C2C has yielded amazing results such as:
 - 48% reduction in arrests among participants during programming and 38% thereafter.
 - 33% reduction in the probability of arrests
 - Increase in school attendance
 - 38% reduction in school misconducts
- 2. 550 C2C youth will be employed through summer job opportunities.

Highlighted Programming for Youth from High Risk Situations (Continued)

2) Back to Our Future — Beginning June, 2022 B2OF will engage 1,000 youth who have been disconnected from the district for for at least 18+ months, through relentless engagement in order to connect them back to CPS schools or education completion opportunities.

SYSTEMS OF SUPPORT:

- 1. **Socioeconomic Support** Begins with a paid employment opportunity, providing them with transitional support to assist with economic hardships.
- 2. **Case Management & Intervention** Coaching and mentoring supports, administered through a trauma informed lens to help address complex issues, barriers to education, and mental health.
- 3. Trauma Informed Clinical Services Addresses challenges to mental health well being
- 4. Holistic Family Services Through connection to other agencies, families will receive the supports to help maintain a healthy and safe environment for disconnected youth.
- 5. **Education Connection** Youth will be supported and transitioned back into the school community or an education completion opportunity.



Student Connectedness Overview

Our student connectedness objective is to identify students who are least likely to arrive and thrive at school, enroll them in fun and responsive programs, services, or interventions, connect them with caring adults in their school communities and increase their feelings of belongingness.

The school-centered engagement strategy actively identifies students who are at-risk for disengagement and connect them with internal and external resources ensuring they both arrive and thrive in their education setting.

If WE...build supports and resources around the school based teams charged with identifying and supporting students who are at risk of disengagement from school



THEN...more students will receive timely interventions and be matched with programs or services best able to neutralize barriers to arriving and thriving in school.

Summer Outreach and Enrollment

All schools focused on enrolling high need students into summer programming

- Summer Program Enrollment: Summer program leads, coordinator, and other school staff proactively enroll our highest-need students in summer programs - over 10,000 prioritized students engaged in summer programming.
- 2) Targeted Student Summer Outreach: School clerks and home visit team members will contact the highest need students to collect information about their plans and attendance barriers
 - a) Prioritized students who did not enroll in summer programs
 - b) Prioritized students who have not arrived for summer programs
- 3) Plans for success for highest need students will be created to start when students return to school
 - a) School-based teams will review the attendance barriers and proactively support students at the start of the school year
 - b) Centralized case management to ensure continued plans are meeting needs and supports are routed

Outreach Matrix

Person Responsible	Student Groups	Goal	Next Steps
School staff	Highest opportunity students	Students Enroll in Summer Programs	Students register prior to first day of school
Home Visit Ambassadors	Students who do not enroll or did not arrive in summer programming and can't be reached by phone	Students located, attendance barriers identify and contact information updated	School staff ensures success plan is in place for first day of school
FACE Team	Students in middle opportunity groups	Back to school opportunities shared via phone call	Students and families join back to school and registration events.



Engagement Approach

There is a suite of outreach tactics being deployed to support engagement. FACE and the OSSE will oversee allocation of centrally-managed outreach resources.

Types of Supports	Outreach Supports
Universal	Back to School General Marketing and Messaging
Targeted	 CBO Canvassing (selected schools) Parent Phone Banking Back to School Targeted Marketing School Phone Banking
Individual	Outreach to specialized populationsCBO Home Visits (selected schools)School Staff Home Visits if feasible



Summer of Algebra for rising Freshman

Back to School Bashes

Date	Time	Location	ES Network(s)	HS Network(s)	Region
July 15	2pm – 5pm	William F. Finkl Academy 2332 S Western Ave, Chicago, IL 60608	7	15, 16	Southwest
July 20	2pm – 5pm	Field between Prosser, Prieto, Hanson Park Prosser — 2148 N Long Ave, Chicago, IL 60639 Prieto — 2231 N Central Ave, Chicago, IL 60639 Hanson Park — 5411 W Fullerton Ave, Chicago, IL, 60639	3	14, 15	Northwest
July 22	2pm – 5pm	Theodore Roosevelt HS 3436 West Wilson Ave, Chicago, IL 60625	1, 4	14, 15	North
July 25	2pm – 5pm	Richard T. Crane Medical Prep HS 2245 W Jackson Blvd, Chicago, IL 60612	5, 6	14, 15, 17	Central
July 27	2pm – 5pm	DuSable Campus 4934 S Wabash Ave, Chicago, IL 60615	9, 11	15, 16, 17	South
August 1	2pm – 5pm	Tarkington School of Excellence (ES) 3330 W 71st St, Chicago, IL 60629	10, 8	15, 16	Southwest
August 5	2pm – 5pm	Eugene Field ES 7019 N ASHLAND Ave. Chicago, Illinois 60626	2	14	North
August 9	2pm – 5pm	Christian Fenger Academy HS 11220 S WALLACE St, Chicago, Illinois 60628	13	16, 17	Far South
August 10	2pm – 5pm	CVCA 2100 E 87th St, Chicago, IL 60617	12	17	South
August 11	2pm – 5pm	Michele Clark Academic Prep Magnet HS 5101 W HARRISON St, Chicago, Illinois 60644	3	14, 15, 17	West

FACE team will conduct 10
Back to School Bashes
across the city to distribute
30,000 backpacks which will
include school supplies and
offer assistance with COVID-19
vaccines and other COVID-19
health-related information to
ensure students can have a
successful and safe start to the
school year.

Additionally, we will provide logistical and operational support to various community and city-wide events, including Bud Billiken and Fiesta del Sol.

Phone Banking Efforts

- Universal Call Center: FACE will launch an aggressive two-month call center project between 7/11–9/2. The phone bank (call center) located at the Colman and Garfield Park offices, will serve as a gentle reminder to families of the first day of school and what they need to do to prepare for a great start to the school year, as well as a personal invitation to the Back2School Bashes.
- Parent Phone Banking Support at Schools: To better assist schools with their student engagement efforts, the FACE department has designed this toolkit which contains a phone banking resource for schools.

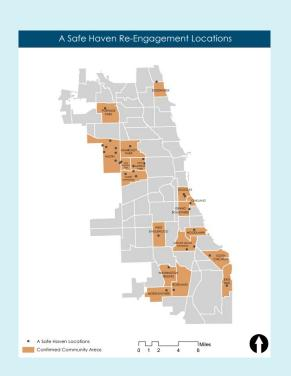


Summer of Pre-Cal for rising Juniors



CBO Canvassing — Safe Haven

Components	Approach
Community area selection	Prioritize community areas based on Safe Haven coverage
Key Stakeholders	Safe Haven and select city agencies will support canvassing efforts with material developed by the Marketing team
Timeline	Late July – August 22
Messaging	Canvassing will focus on back-to-school and will include flyers, yard signs and palm cards







Summer Programs Data Overall

Program Type	Program Name	Number of Sites	Targeted Students	Enrollment *7/15
Central: These programs are defined by the district and sites are selected by network chiefs. Centrally Managed programs should be programs that the	Extended School Year (ESY)	48	8,000	3,837
	Summer Acceleration	72	Included in Bridge+	Included in Bridge+
	Bridge+	70	10,000	5,468
	Credit Recovery (in person)	40	6,000	5,171
district is required to provide to adhere to policy and/or are	Credit Recovery (virtual)	23	Included in Credit Recovery	Included in Credit Recovery
statutory requirements.	Tassel	20	75	88
	CBE Summer Extended Learning	6	600	521
Local Opt-In: These programs	Preview to Pre-K	145	3,500	1,117
are defined and funded by the	Kick Off to Kindergrarten	199	7,000	2,647
district, but schools can decide whether or not they want to host these programs. These	OLCE EL Summer Support	38	9,000	1,816
	OLCE EL Summer Credit Attainment	5	360	128
programs should represent an area of district priority or need.	ODLSS Post-Secondary	10	3,200	103
	Freshman Connection	72	10,000	5,347
	Alumni Supports (Summer Melt)	105	17,000	33,259
	Summer of Algebra	22	400	323
	CTE Camps	28	560	319
	CPS Sports Camps	18	1,000	905
Local-Design: Schools will	K-2: Early Literacy	23	345	
choose to partner with the Chicago Education Fund to develop pilot programs OR design programs themselves with local OST funding.	5–8: Math Enrichment	7	105	
	10-12: Early College Skills	6	90	171
	OST Enrichment Programs	1559	15,000	29,645
TOTAL	20	(many sites have multiple programs) 973	92,235	90,865

FY23 centrally provided district resources: Student Engagement, Summer + OST Programming

District funding includes \$30M for all school to ensure they can offer the programming most appropriate for the local school community needs

Central	Local Opt-In	Local-Design
These programs are defined by the district and sites are selected by network chiefs. Extended School Year (ESY) Summer Acceleration Bridge+ Credit Recovery Tassel (Credit Recovery) Competency-Based Education Summer Extended Learning	These programs are defined and funded by the district, but schools can decide whether or not they want to host these programs. OLCE EL Summer Support Summer of Algebra ODLSS Post- Secondary Freshman Connection Alumni Supports Preview to Pre-K Kick off to Kindergarten CPS Sports Camps	These programs are designed by school, but funded by the district. Fund Design Partnership K-2: Early Literacy 5-8: Middle Grades Math Enrichment 10 - 12: Early College skill builder Out of School Time Academic

The district will continue support for the Community Schools initiative, and will provide \$20M in Out of School Time Funds for summer and afterschool programs. Schools will need to submit a short application before receiving OST funds.



Alumni Support

Alumni Support Professional Development session last week at Daley. After the PD/Best Practice sharing time we had guests from American Job Center share some valuable workforce development resources with us as well as a brief presentation from the team from Daley Manufacturing Technology & Engineering Center (MTEC). At the end of the meeting Alumni Coordinators were invited to a tour of the MTEC classrooms.

105 School Sites32,259 Alumni participants



CTE Summer Camp



Air Force Academy

28 CTE Camps 319 Participants*

On going registration as not all camps have launched yet.



Sullivan HS Business & Health Camp



Westinghouse HS — CPS Programs & City Partnerships



Summer of Algebra for rising Freshman

Summer of Pre-Cal for rising Juniors





GreenCorps 8 sites - 150 students across CPS